BIN SURROUNDS

Wheelie Bin Surrounds 120Ltr

Code: FELM512

Your wheelie bin will be looking 'wheelie' good with our stylish and practical Wheelie Bin Surrounds. Ideal for parklands, country and metropolitan settings, these wheelie bin enclosures come in rubbish and recycle options and suit 120L Wheelie Bins and 240L Wheelie Bins













Key Features

- Sloped with rubbish (frogmouth) or recycle (rossette) openings
- · Constructed with zinc seal steel
- Includes adjustable footstraps for unlevel areas
- Bolt down base
- Powder-coated finish with Dulux colours

Ideal for

- Parklands
- Shopping centres
- Streetscapes
- Commercial areas

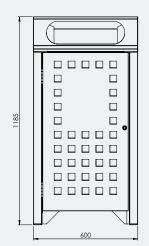
П

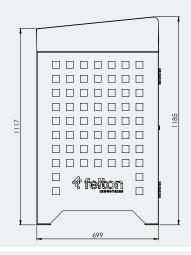


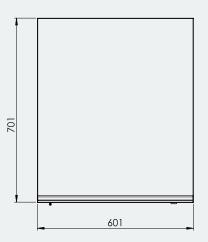
Specifications

Wheelie Bin Surrounds 120Ltr

Overall Plan: 120Ltr: 600mm L x 599mm W x 1233mm H







A Division of Felton International Group Pty Ltd

