ASSEMBLY INSTRUCTION

Thank You

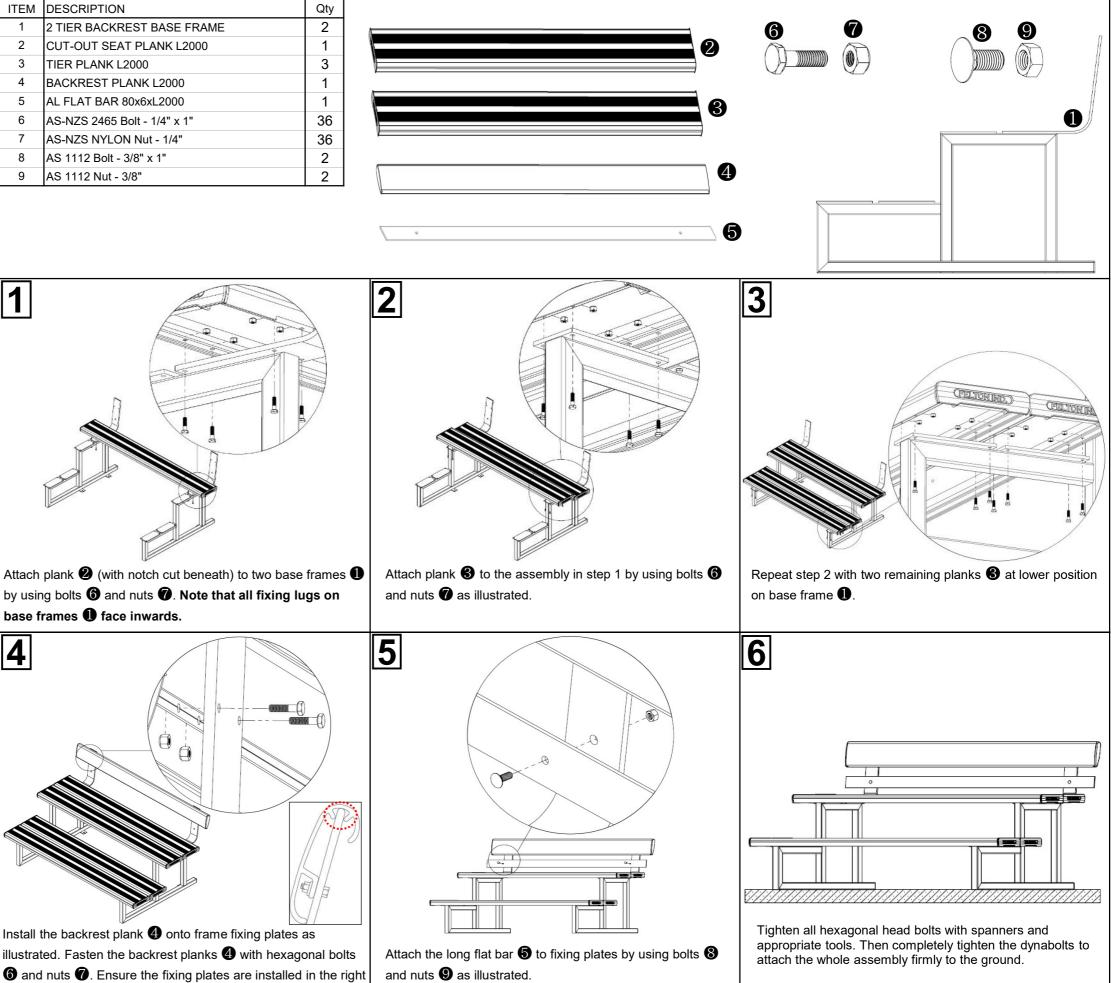
FOR CHOOSING FELTON INDUSTRIES

2 TIER 2mtr DOUBLE PLANK WITH BACKREST SPECTATOR SEATING [Code No: 2TGS1]

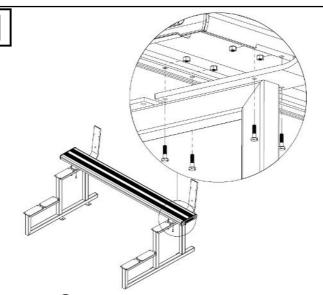
| | | W |
|--|--|-----|
| | | lin |
| | | as |
| | | |

/ARNING: This assembly required two or more people as lifting is involved. Please ensure bolts and nuts are only finger-tightened throughout assembly for flexibility in ning up components. Bolt and nuts should be securely tightened in place when instructed to do so. Please check all components are included before proceeding with the ssembly

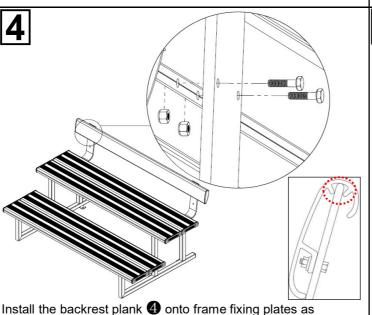
| ITEM | DESCRIPTION | Qty |
|------|------------------------------|-----|
| 1 | 2 TIER BACKREST BASE FRAME | 2 |
| 2 | CUT-OUT SEAT PLANK L2000 | 1 |
| 3 | TIER PLANK L2000 | 3 |
| 4 | BACKREST PLANK L2000 | 1 |
| 5 | AL FLAT BAR 80x6xL2000 | 1 |
| 6 | AS-NZS 2465 Bolt - 1/4" x 1" | 36 |
| 7 | AS-NZS NYLON Nut - 1/4" | 36 |
| 8 | AS 1112 Bolt - 3/8" x 1" | 2 |
| 9 | AS 1112 Nut - 3/8" | 2 |







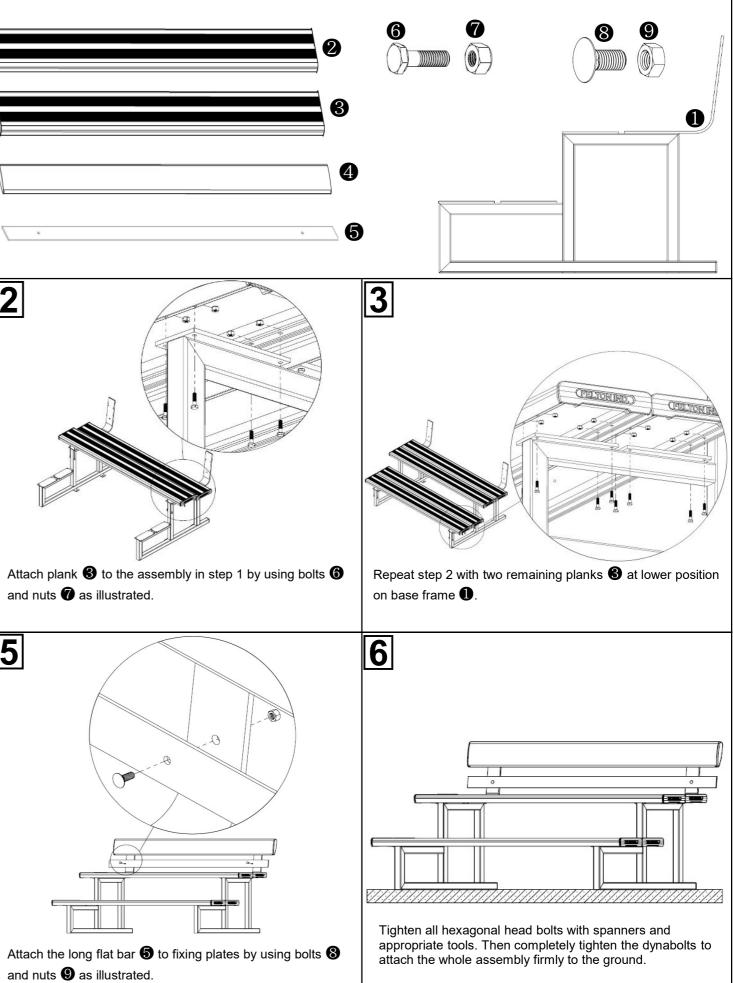
by using bolts **6** and nuts **7**. Note that all fixing lugs on base frames **①** face inwards.

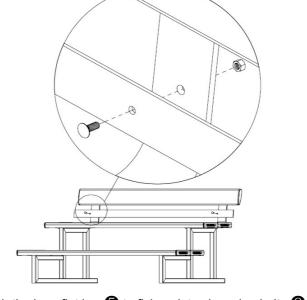


illustrated. Fasten the backrest planks **4** with hexagonal bolts

place on backrest plank.

Attach plank 2 (with notch cut beneath) to two base frames 1





"This product has been manufactured in Australia to the highest quality standard, guaranteeing proven quality, durability and low maintenance"







Felton Industries Pty Ltd | ABN: 17 130 687 240