ASSEMBLY INSTRUCTION

Thank You

FOR CHOOSING FELTON INDUSTRIES

2 TIER 2mtr WALL MOUNTED SPECTATOR SEATING [Code No: 2TGS7]



"This product has been manufactured in Australia to the highest quality standard, guaranteeing proven quality, durability and low maintenance"







1800 05 91 58



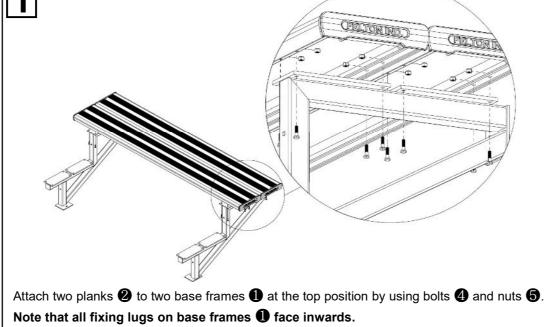
sales@felton.net.au www.felton.net.au

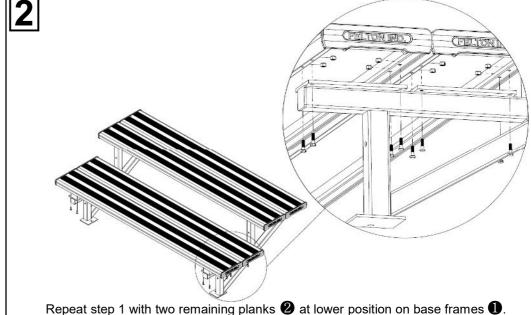


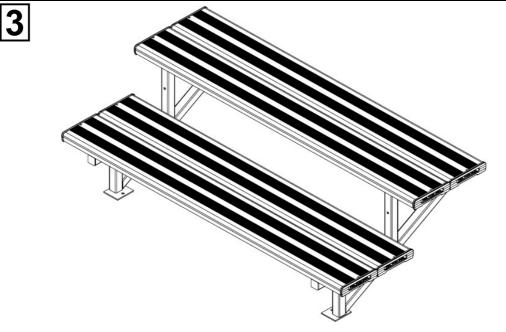
Felton Industries Pty Ltd | ABN: 17 130 687 240



A	WARNING: This assembly required two lining up components. Bolt and nuts a assembly	o or more should be	e people as lifting is involved. Pleas e securely tightened in place when	e ensure bolts and nuts are only finstructed to do so. Please check all	inger-tightened throughout assembly for flexibility in components are included before proceeding with the
ITEM	DESCRIPTION	Qty	T		/° Cm
1	2 TIER WALL MOUNTED BASE FRAME	2	1		
2	TIER PLANK L2000	4			2
3	FLAT BAR 80x6xL2000	2	V		
4	AS-NZS 2465 Bolt - 1/4" x 1"	32	1		
5	AS-NZS NYLON Nut - 1/4"	32			<u> </u>
6	AS 1112 Bolt - 3/8" x 1"	4	1		•
7	AS 1112 Nut - 3/8"	4			
1				2	CETON ND CETON







Attach the whole assembly in step 2 firmly to the ground and wall with appropriate dynalbolts M12 on each frame lug. Tighten all hexagonal head bolts with spanners and appropriate tools.

