ASSEMBLY INSTRUCTION

Thank You

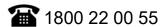
FOR CHOOSING FELTON INDUSTRIES

2 TIER 4mtr WALL MOUNTED SPECTATOR SEATING [Code No: 2TGS9]



"This product has been manufactured in Australia to the highest quality standard, guaranteeing proven quality, durability and low maintenance"

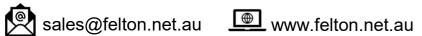






1800 05 91 58



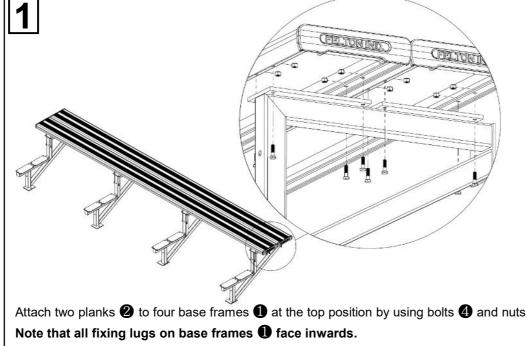


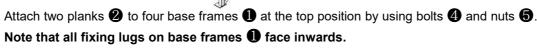


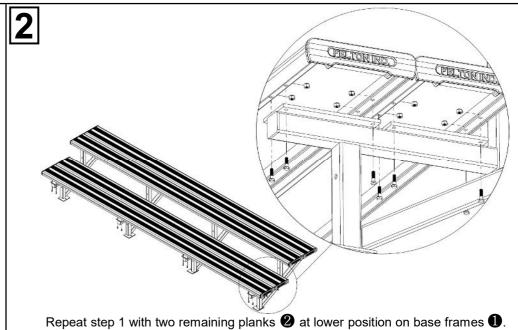
Felton Industries Pty Ltd | ABN: 17 130 687 240

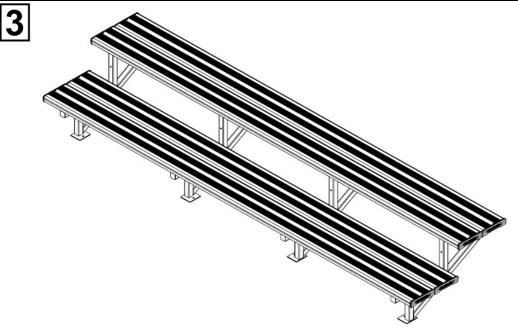


A	WARNING: This assembly required two or lining up components. Bolt and nuts shassembly	or more	e people as lifting is involved. Pleas e securely tightened in place when	e ensure bolts and nuts are onlinstructed to do so. Please check	y finger-tightened throughout assembly for flexibility in all components are included before proceeding with the
ITEM	DESCRIPTION	Qty			
1	2 TIER WALL MOUNTED BASE FRAME	4	\		
2	TIER PLANK L4000	4	N_		2
3	FLAT BAR 80x6xL4000	2	V		
4	AS-NZS 2465 Bolt - 1/4" x 1"	64			
5	AS-NZS NYLON Nut - 1/4"	64	` '	•	
6	AS 1112 Bolt - 3/8" x 1"	8			0 ///
7	AS 1112 Nut - 3/8"	8			
1				2	

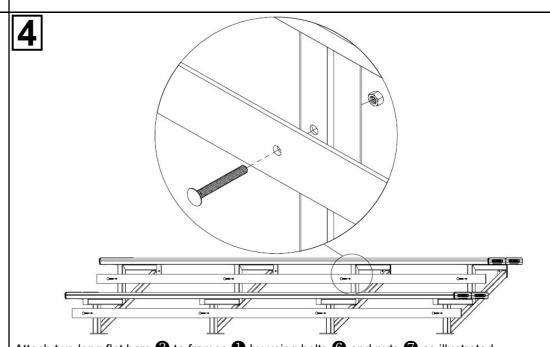








Attach the whole assembly in step 2 firmly to the ground and wall with appropriate dynalbolts M12 on each frame lug. Tighten all hexagonal head bolts with spanners and appropriate tools.



Attach two long flat bars **3** to frames **1** by using bolts **6** and nuts **7** as illustrated Ensure all bolts and nuts are tightened completely. The grandstand is now ready to be used!