## ASSEMBLY INSTRUCTION

## Thank You

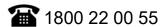
## FOR CHOOSING FELTON INDUSTRIES

3 TIER 4mtr WALL MOUNTED SPECTATOR SEATING [Code No: 3TGS9]



"This product has been manufactured in Australia to the highest quality standard, guaranteeing proven quality, durability and low maintenance"

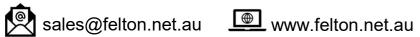






1800 05 91 58

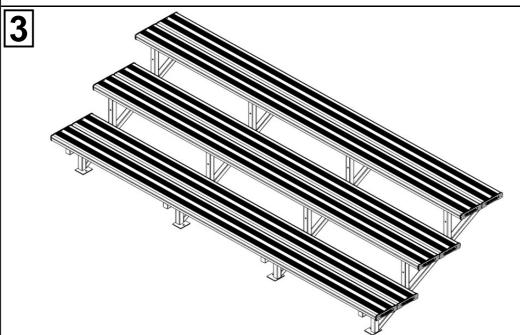




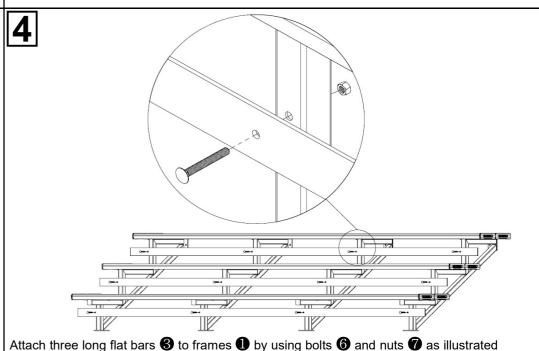


Felton Industries Pty Ltd | ABN: 17 130 687 240

A					inger-tightened throughout assembly for flexibility in components are included before proceeding with the
ITEM	DESCRIPTION	Qty			
	3 TIER WALL MOUNTED BASE FRAME	4	Δ		
2	TIER PLANK L4000	6			2
3	FLAT BAR 80x6xL4000	3			
4	AS-NZS 2465 Bolt - 1/4" x 1"	96			
5	AS-NZS NYLON Nut - 1/4"	96	•	ě	. 8
6	AS 1112 Bolt - 3/8" x 1"	12			
7	AS 1112 Nut - 3/8"	12			
	th two planks ② to four base frames ① at the that all fixing lugs on base frames ① face			Repeat step 1 with four remain	ning planks 2 at lower positions on base frames 1.
2				<b>1</b>	



Attach the whole assembly in step 2 firmly to the ground and wall with appropriate dynalbolts M12 on each frame lug. Tighten all hexagonal head bolts with spanners and appropriate tools.



Ensure all bolts and nuts are tightened completely. *The grandstand is now ready to be used!*