ASSEMBLY INSTRUCTION

Thank You

FOR CHOOSING FELTON INDUSTRIES

STANDARD PARK SETTING [Code No: FELPS]



"This product has been manufactured in Australia to the highest quality standard, guaranteeing proven quality, durability and low maintenance"






1800 22 00 55



1800 05 91 58





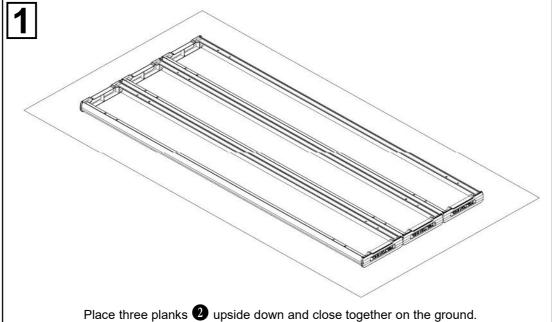


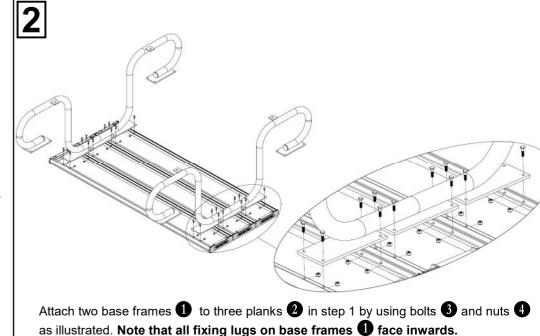
Felton Industries Pty Ltd | ABN: 17 130 687 240

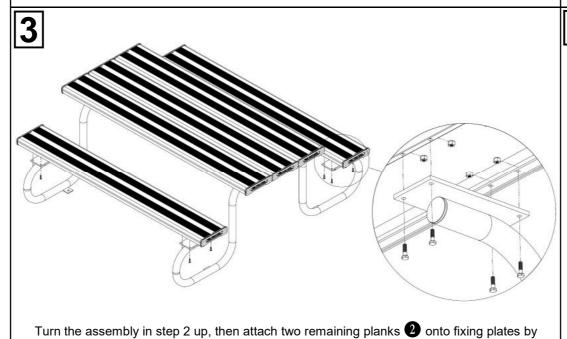


WARNING: This assembly required two or more people as lifting is involved. Please ensure bolts and nuts are only finger-tightened throughout assembly for flexibility in

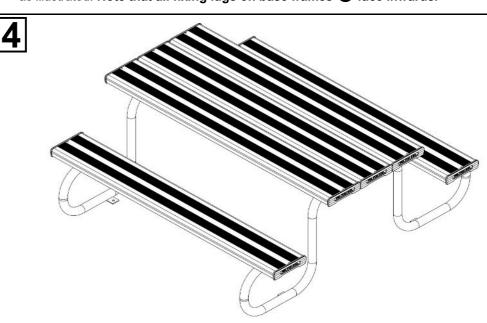
				s and nuts are only finger-tightened throughout assembly for flexibility in so. Please check all components are included before proceeding with the
ITEM	DESCRIPTION	Qty		
1	FELPS_MAIN FRAME	2	A	
2	FELPS_PLANK L1800	5	4	
3	AS-NZS 2465 Bolt - 1/4" x 1"	40		
4	AS-NZS NYLON Nut - 1/4"	40		
		,		
1			2	







using bolts 3 and nuts 4 as illustrated.



Tighten all hexagonal head bolts with spanners and appropriate tools. Then attach the whole assembly to the ground by using M12 dyna-bolts preferably, on each frame lug.